# YOGA For Repetitive Use Injury

Stacey Pierce-Talsma DO, MS, RYT Spiercetalsma@une.edu University of New England College of Osteopathic Medicine



"Words fail to convey the total value of yoga. It has to be experienced." - B.K.S lyengar

### Objectives

- Define yoga and identify the 8 limbs that make up its practice
- Discuss the pathophysiology of repetitive use syndromes and understand their healing process
- Compare and contrast yogic asana practice to Osteopathic concepts
- Review yoga literature on the application of yoga to chronic repetitive use injuries
- Apply and participate in yogic pranayama and asana

- Introduced to Yoga during my Holistic Health graduate degree at Western Michigan University
- Became a regular practioner several years later
- Completed 200 hr YTT Course at Well Heart Yoga
- Have been implementing yogic concepts into my NMM/OMM specialty practice
- Real connection between yoga and Osteopathic practice as a link to mind body and spirit

#### My Personal Journey as a YOGI



# Introduction to Yoga

Yoga for Every Body!

5 Reasons for starting yoga <sup>(1)</sup>

- Flexibility
- General conditioning
- Stress relief
- Overall health
- Physical fitness



#### 15 million Americans

practicing yoga more than 3 times a week in 2003

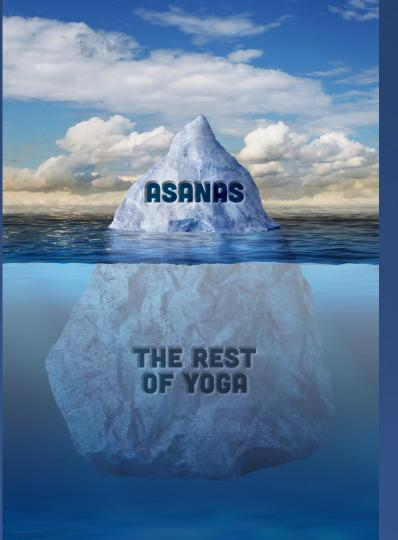
#### 2012 study- 20.4 million Americans (1)

- practice yoga- increase of 29 percent!
- Spend an average of \$10.3 Billion a year on yoga classes and products
- 8.7 percent of U.S Adults
- 44.4% of non practioners are "interested in trying yoga"
- 82.2% of women, 17.8% men
- 38.4% one year or less, 28.9% 1-3 years, 32.7% 3 years or longer
- 44.8% beginners, 39.6% intermediate, 15.6% expert/advanced
  - (1) "Yoga in America Market study" 2012- Yoga Journal

### What is Yoga?

- "To Yoke"- Union of the mind, body, and spirit
- A "systematic technology to improve the body, understand the mind, and free the spirit"
- A collection of methods to attain Samadhi
- Sanskrit word for HEALTH
  - SVASTHA
  - "Established in the self"
- "The light that yoga sheds on Life is something special. It is transformative. It does not just change the way we see things; it transforms the person who sees."

• B.K. S. Iyengar



## The Eight Limbs of YOGA

- 1. <u>Yama</u>- external attitudes for guiding conduct within society
  - 1. Nonviolence (Ahimsa)
  - 2. Truthfulness (satya)
  - 3. Abstaining from stealing (asteya)
  - 4. Non excess (Brahmacharya)
  - 5. Non-coveting (aparigraha)
- **2.** <u>Niyama</u>- internal attitudes for personal discipline
  - 1. Purity (sauca)
  - 2. Contentment (santosa)
  - 3. Discipline (tapas)
  - 4. Study of the self (svadhaya)
  - 5. Devotion (Ishvara Pranidhana)

- 3. <u>Asana</u>- Yoga Postures
- 4. Pranayama- Breath Work
- 5. <u>Pratyahara-</u>Withdrawl of the senses from their objects
- 6. <u>Dharana-</u>Contemplation of one's true nature
- 7. Dhyana-Meditation
- 8. <u>Samadhi-</u> Absorption in the self

#### • Prana- "primary or vital air"

"The Breath is intimately connected to the mind. It is said, "if the breath is agitated, so is the mind." Therefore, to quiet the mind in order to direct its attention, we first learn to regulate the breath"

•Assists in distinguishing yoga from regular physical fitness

 "If you can learn to control your breath, you can learn to control, or at least influence, how you feel both emotionally and physically"

### Pranayama- Breath Work

- Observe your Breath
- Nadi Shodhana Breathing
- Ujjaye Pranayama
  - Uj- upward
  - Jayi- victorious
  - "Helps the mind rise victoriously above its usually restless nature to experience the self"

### Pranayama- Activity

- We will start in Tadasana (mountain pose)
- Feet parallel, hip width apart
- Lift the toes and press the four corners into the earth
- Engage the quadriceps by lifting the kneecaps
- Engage the core- navel to spine, posterior pelvic tilt- sacrum down
- Lift the ribcage up
- Lift the armpits and then relax the scapula down
- Widen the shoulders and open the clavicles
- Activate the arms and point fingertips towards the earth
- Lift the chin and activate with a slight chin tuck



#### Pranayama Activity

1. Warm hands togetherone hand on chestother on back- partner breaths into handsexpanding the ribcage in an A-P diameter



#### Pranayama Activity

2. Massage the trapezius to help draw the scapula down

3. Lift the ribcage upwards and out of the pelvis



#### Pranayama Activity

4. Make sure the scapula are engaged-hands over scapula draw down and Inferior angle slightly anterior towards the heart-partners chest pushes forward



#### Pranayama Activity

# 5.External Rotation of the humerous and lift upwards

6.Hands on their arms with a slight pressure- have partner breathe into hands to expand out!



## MEDITATION

• OM- AUM (aaahh, oooh, mmm, silence)

The sound of the universe

Gathers and focuses the mind into a more contemplative state

IJOY study
OM vs ssssss on MRI

Potential for vagus nerve stimulation through auricular branches

#### Found deactivation of the Limbic system

- Autonomic and endocrine function in response to stimulus
- Arousal, reinforcing behaviors and memory

## Encouraging you to go Deeper.....

#### <u>Restorative Yoga</u>

- Goal is to achieve physical, mental and emotional relaxation
- Use blocks, straps, bolsters and other props to promote relaxation and allow for surrender into the pose
- Focus on where/how you hold tension and use the breath to let it go

#### • Yoga Nidra

 Yogic sleep- a deep state of relaxation while still maintaining full consciousness

#### • Yin Yoga

- Slow yoga with poses that are held for longer periods of time- 5 minutes or longer
- Passive postures that target deep connective tissue stretching
- More meditative- focus is on going deeper



## Exploring the Common Pathway of Yoga and Osteopathy Philosophy



## The Beautiful Comparison....

**Osteopathic Medicine** 

- Mind, Body, Spirit Philosophy
- Structure and Function are reciprocally interrelated
- The Still Point
- Autonomic Balancing
- Innate self healing
- "The more we know of the architecture of the God of Nature, and the closer we follow it, the better we will be pleased with the results of our work." —A. T. Still, Osteopathy Research and Practice

Yoga



- Mind, Body, Spirit Philosophy
- Structure and function are reciprocally interrelated
- The Still Point
- Autonomic balancing
- Yoga uses the body to heal itself
- "To know the subtle workings of the body is to appreciate and respect the indwelling Being that remains changeless as our appearance changes from infancy to childhood to adulthood to old age"

## Yogasanas-The Physical Postures of Yoga <u>Primary Benefit</u> <u>Secondary Benefit</u>

- Creates Space
  - Space for breath
  - Space for consciousness
  - Stilling of the mind
  - "lessening of the natural tendency for restlessness, and identification of oneself as living within the infinite stream of life"

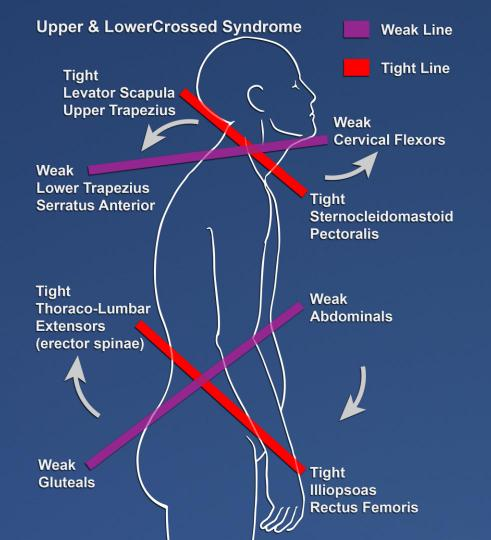
- Affects the physiology
  - Flexibility, strength, endurance
  - Cardiovascular and respiratory improvement
  - Can affect pain levels
  - From an Osteopathic perspective may assist in self improvement of somatic dysfunction and muscle imbalance

## Yoga as OMT performed by yourself!

- Myofasical Release
- Low Velocity Low Amplitude
- Muscle energy
- Activation forces
  - respiration
- Articulatory
- Addresses factors contributing to trigger points
- Exercise prescription

- Sympathetic and parasympathetic balancing
- Agonist/antagonist muscular relaxation
- Conscious/subconscious action
- Attention to posture
- Attention to correct firing patterns

"The success of Yoga does not lie in the ability to perform postures but in how it positively changes the way we live our life and our relationships."



### Upper and Lower Crossed Syndromes

• "Faulty posture results in alteration of the center of gravity, which initiates mechanical responses requiring muscle adaptation, Change in a joints mechanical behavior causes neuroreflexive alteration in muscle function through aberrant afferent mechanoreceptor stimulation\_of articular reflexes. Long term activation of abnormal articular reflexes causes change in cord memory from a normal to an abnormal adaptive program resulting in muscle imbalance."

-Greenman, Principles of Manual Medicine 3rd edition

- Theoretical causes of muscle imbalance:
- Postural adaptation to gravity.
- Neuroreflexive due to joint blockage
- Central nervous system malregulation.
- Response to painful or noxious stimuli.
- Response to physical demands.
- Habitual movement patterns.
- Psychological influences.
- Other dysfunctions:
- Trigger points and tendonitis develop in muscles that tend to be weak and inhibited.
- Tears and ruptures develop in muscles that tend to tightness.
- Avulsion fractures and apophysitis common at attachments of muscles that tend to tightness.

#### Exercise Prescription

Restore length, strength and control of muscle function

- Proprioceptive Retraining

   a. Short foot, Balance
- 2. Stretch what is tight

Strengthen what is weak

 a. Improving muscle firing
 patterns

### **Comparing Yoga and Exercise Prescription**

#### GREENMAN

"Exercise is a powerful tool in the management of patients with chronic musculoskeletal disorders and enhances the effectiveness of manual medicine interventions. The principles enumerated here focusing on centrally mediated and controlled motor balance, followed by stretching and subsequently with strengthening (retraining), have been most effective."

#### YOGA

- "Yoga asanas involve isometric contraction of agonists and stretching of antagonsists. Holding poses leads to increase in joint stability, lengthening of tight muscles improving their excursion on joints, thus overall improvement in function and reduction of pain."
- Headstand for Rotator cuff Tear: shirshasana or Surgery- Fishman

# Pathophysiology and Treatment Overuse Syndromes

- <u>Due to</u>
  - Repetitive movements
  - Awkward postures
  - Sustained forces
- Associated with
  - Psychosocial workplace factors
  - Psychological distress
  - Monotonous work
  - Poor relationships within the work place
  - Physical risk factors
  - Repetitive motions
  - Poor posture
  - Inadequate strength
- Several countries report 5-10% prevalence for nonspecific complaints of strain
- Approximately 50% of all sports injuries due to overuse
- Overuse accounts for approximately 7% of all physician office visits
- High economic burden
  - Absence from work
  - Workers compensation claims
  - 6.5 Billion every year in the USA

#### Epidemiology/ Pathophysiology of Overuse

- Many hypothesis- though none strongly supported by evidence
  - Mechanical
  - Physiological
- <u>Continuous Contraction with static load</u>
  - Decreased circulation
  - Muscle fatigue
  - Pain sensors hypersensitive
  - Decreased elasticity
  - Friction
  - Tendon fatigue
  - Rate of injury exceeds rate of adaptation
  - Rat models with overuse show up regulation of genes associated with cartilage and down regulation of genes associated with tendon

Tulder, Malmivaara, Koes "Repetitive strain Injury" *Lancet* 2007; 369: 1815-22 Laker, et al. "Overuse Injury" emedicine.Medscape.com November 2013

## The Tendon

#### • Healthy Tendon

- Transmits force
- Collagen with type 1 collagen, elastin
- Healthy matrix allows for resistance of mechanical forces and self repair

#### • Tendon Injury

- Inflammation, repair with collagen production, remodeling
- Overuse- increase in type III collagen, collagen disarray
- Increase in cellularity
- neovascularization

### **Overuse Injury Treatment**

- Best Treatments aimed at:
  - OMT
  - Activity Modification
  - Biomechanical Modification
  - Eccentric and heavy load exercises
    - Slow, Controlled, Progressive
    - Stimulates tissue remodeling and normalization of tendon structures

- Yoga addresses these issues and:
  - Posture
  - Body awareness
  - Psychological well-being
  - Non gripping
  - Breath
  - Total body
  - Self healing

• Stretching

The Application of YOGA For Overuse Injuries

### Possible Yoga Mechanisms of Action



- Endocrine system:
  - Decreased Cortisol
  - Enhanced Seratonin, Melatonin, Testosterone •
- Nervous system:
  - Direct influence on the sympathetic and parasympathetic nervous system
  - Increased GABA
- Metabolism:
  - Better glycemic control
- Circulatory:
  - Decreases blood pressure



- Behavioral
  - Improved sleep
- Antioxidant
  - Increase in total levels of antioxidants
- Inflammation
  - Reduces pro-inflammatory cytokines
- Psychology
  - Improved satisfaction, self confidence and self control
- Musculoskeletal
  - Improves flexibility

McCall, M. (2013) "How Might Yoga Work? An Overview of Potential Underlying Mechanisms" J Yoga Phys Ther 3:130 "A critical shift in medicine has been the recognition that many of the damaging diseases of slow accumulation can be either caused or made far worse by stress" -Sapolsky

66 The study of asana is NOT about MASTERING POSTURE. It's about USING POSTURE to Understand & transform yourself."

- "Practicing yoga has been shown to reduce pain, relieve tension, reduce risks of injury, improve posture, improve communication, increase energy and attention span, and enhance feelings of overall wellness and well-being"
- Improve function of ANS
- Increases awareness of body positioning
- Improves posture
- Decreases pain
- Increase flexibility
- Strengthen muscles
- Improve balance
- Increase oxygenation of tissues
- Improve joint health
- Improve function of the feet
- Improve proprioception
- Releases unconscious muscular gripping
- Encourages involvement in one's own healing

Gura S. "Yoga for stress reduction and injury prevention at work" Work 19 (2002) 3-7 McCall. "Yoga as Medicine the yogic prescription for health and healing"

# How does Yoga do all that?

Asana Pranayama Tapas Svadhyaya Ishvara Pranidhana

- Yoga addresses the human capacity for transformation
- Yoga acknowledges trauma, whether emotional or traumatic can create postural change
- Stress related conditions cause muscle tension
- Posture affects every system of the body
- "With the relief of chronic tension often comes insights into other aspects of your life that need change"

 Yoga is a balance of flexibility and strength- agonist and antagonist

# Yoga Recommendations for patients with Overuse Injuries

- A balanced yoga practice
  - Asana
  - Pratyahara (withdrawl of the senses)
  - Meditation
  - Breathing techniques
  - Consider restorative yoga and yoga nidra
  - All work to:
  - reduce anxiety
  - increase self awareness
  - focus on what they CAN do
  - look at lifestyle patterns leading to injury and re-injury

- Breathing practices
- Meditation
- Ahimsa- nonviolence
- Total body strong and flexible
- Attention to day to day practice
- Consider private rather than group classes
- Yoga as medicine vs taking a yoga class

Quilter, D. Yoga for people with repetitive strain injury (RSI) IJYT No 17, 2007

## Yoga For Carpal Tunnel<sup>(2)</sup>

- 22 treatment group, 20 control
- Wrist splints vs yoga
  - (11 postures, relaxation- 1-1.5 hours twice weekly for 8 weeks)
- "In this preliminary study, a yogabased regimen was more effective than wrist splinting or no treatment in relieving some symptoms and signs of carpal tunnel syndrome."
  - Improvement in grip strength
  - Pain reduction
  - Decrease in Phalen sign

- Osteopathic Considerations for carpal tunnel
  - Forearm- pronator teres, flexor digitorum
  - Wrist- transverse carpal ligament, hamate, scaphoid, lunate
  - Chest- Pectoralis
  - Thoracic inlet- scalenes, clavicle, first rib
  - Cervical Spine- Median nerve C 5,6,7,8 T1
  - Thoracic spine T1-4 Sympathetics

2. Garfinkel et al. "Yoga- Based Intervention for Carpal Tunnel Syndrome". JAMA 1998;280:1601-1603


All posture descriptions adapted from:

(2), (3) B.K.S Iyengar "Light on Yoga", (4) Joseph and Lilian Le Page "Yoga Toolbox for teachers and students Yoga Posture Cards for integrating Mind, Body and Spirit"

### WARM UP


#### Tadasana - Standing, Mountain Pose

- Feet parallel, hip width apart
- Lift the toes and press the four corners into the earth
- Engage the quadriceps by lifting the kneecaps
- Engage the core- navel to spine, posterior pelvic tilt- sacrum down
- Lift the ribcage up
- Lift the armpits and then relax the scapula down
- Widen the shoulders and open the clavicles
- Activate the arms and point fingertips towards the earth
- Lift the chin and activate with a slight chin tuck



### Namaste Hands - Prayer Position

- Begin with hands in prayer position
  in front of your heart
  - 1. Press Palms and fingers together
  - 2. Press palms together fingers wide
  - 3. Press metacarpals together, hyperextend fingers



## Urdhva Hastasana - Arms Extended Overhead

#### • Find your tadasana

- Extend toes, contract quads, posterior pelvic tilt, engage the abs, ribcage lifts, shoulders draw back, arms ER, chin lifts and tucks
- Lift the arms overhead
  - Press fingers together
  - Draw the scapula down



## Parvatasana -Arms extended overhead fingers interlocked

- Find your Tadasana
- Stretch your arms out in front of you and interlace you fingers with right thumb over left
- Reach overhead
- Draw the scapula down
- Lift the ribcage upward
- Lower the arms back out in front of you
- Repeat with left thumb over right




#### Garudasana -Arms interlocked in front of body

- Find your Tadasana
- Bring your arms into a T out to the sides
- Draw your arms in front of you placing the right elbow under the left elbow
- Flex the elbows- rotate the palms to face each other and interlace the fingers
- Press the palms together, fingers straighten, push the elbows together pull the elbows down towards your chest and away from your chest
- Keep your thorax lifted, and the shoulder blades drawing down
- Raise elbows to shoulder height



## Virabhadrasana 1–arms only -arms extended overhead palms together

- Raise the arms overhead, interlace the fingers and press the arms behind the ears
- Draw the head of the humerous back and scapula down
- Keep the pinky fingers turned slightly in
- If the shoulders raise up towards the ears separate the arms so that the shoulders can rest in a neutral position
- Allow the neck to lengthen, chin parallel to the earth




## Half Uttanasana -90° forward Bend to the Wall

- Stand with feet hip width distance apart- lengthen through the spine
- Bring the arms overhead- relax the scapula
- Bend forward from the hips
- Hands touch the wall (can have palms rest on he wall) or rest on the knees
- Stretch
- Return to stand and repeat on the other side



### Namaste -hands joined in prayer position behind the back

- Stand in Tadasana
- Arms reach behind back
- Palms press together pointing down
- Turn towards the back and then up
- Palms press together pointing up
- Try to bring them up as far as you can behind your back
- Press shoulders back and down
- Modifications
  - arms behind back- grasp opposing elbows




#### Urdhva Mukha Svanasana - Upward Dog pose-supported emphasis on hand placement - Chair or Table

- Stand hip width, bend forward and place palms on chair shoulder width apart
- Straighten your arms and lift pelvis- Pull your chest through your hands- lifting with your arms-knees and hips are straight- extension into the spine
- Draw the scapula onto the back, shoulders down, slight bend in the elbow
- Engage the glutes, draw the sacrum down (posterior pelvic tilt) engage the quads
- Raise sternum and ribs- hold shoulders back
- Look up- chin tuck
- Against the Wall
  - Same as above except your hands are placed



## Bharadvajasana - Chair Twists

- Sitting in a chair sideways, place the right hip against the back of the chair
- · Raise the arms overhead
- Twist to the right and place the hands on the back of the chair
- Push with the right hand and pull with the left hand to deepen the twist (pushing- scapular protraction, pulling scapular retraction)
- Inhale lengthen, exhale twist
- Release
- Repeat on the other side



## Dandasana

- sitting with extension of the trunk

- Begin seated- dorsiflex the feet, contract the quads, palms on the floor by the hips, stretch the hand straight
- · Lift the arms up overhead
- Draw the sacrum down, tilting the pelvis up, engaging the core
- Keep the rib cage in line with the pelvis
- Stretch through the fingertips while also drawing the scapula downward
- Keep the chin parallel with a slight chin tuck
- Keep the legs engaged



# Relaxation


- Lie flat on your back
- Release the shoulders and tuck the scapula under your back
- Stretch through the arms and place them palm up
- Lengthen the legs and allow them to fall out to the side
- Consciously soften and melt from your toes to your nose
- Allow the body- mind connection to deepen—feel for a deep sense of stillness


Joint Freeing Series-Pavanmuktasana Yoga for Overuse Injuries

## Joint Freeing Series- Pavanmuktasana

- "energy-freeing practices"
- Coordinated breathing
- Enhances awareness of body physiology
- Heightens awareness of stretching and contracting
- Moves joints through a ROM
- Observe and diagnose areas for comparative freedom
- Isolates muscles and compares for strength and stamina
- Good for those with limited ROM

- Repeat each motion 6 times
- Go at your own rate
- Ujjaye Breath Pattern
- Inhale when extending or straightening the joint
- exhale when flexing or contracting





- 2010- 7,369 yoga related injuries requiring medical attention
  - Back (herniations), shoulder, knee, neck, fractures, dislocations, heart problems, stroke
- Repetitive use injuries
- Malalignment
- "getting to the next thing"- the malady that yoga is supposed to help heal
- Sedentary Population
- Vigorous vs gentle and restorative
- Caution with Neck extension
  - Compression of vertebral arteries
- Ahimsa
- "if you don't force things you are going to avoid 99% of yoga injuries"
- People who are flexible at greater risk of injury

# Yoga Injuries

- How to Avoid Injuries
  - Adopt a Beginner's mind
  - Learn to listen to your body
  - Do your own pose not your neighbors
  - Look for your intelligent edge
  - Pick the right teacher and the right
     approach

-Eva Norlyk Smith, PhD YogaUOnline.com

## **Certification For Yoga Teachers**

- Yoga Alliance www.yogaalliance.org
  - Directory
    - Listing of teachers whose training and teaching experience meet Yoga Alliance Minimum Standards
  - RYS (Registered Yoga School)
    - 200 Hour Standards
    - 300 Hour Standards
    - 500 Hour Standards
  - RYT (Registered Yoga Teacher)
    - RYT-200, RYT-500, E-RYT 200, E-RYT-500, RCYT (Children's yoga Teacher), RPYT (Prenatal Yoga Teacher)
    - Continuing Education
- No regulatory Body for Yoga Therapy

Pick a teacher by:

- Training
- Experience
- Reputation
- Flexibility of approach

STERED

Ο

10

ALLIANCE

**EACHE** 

λ

- They practice what they preach
- They motivate you to practice



"The part can never be well unless the whole is well"- PLATO "When every part of the machine is correctly adjusted and in perfect harmony, health will hold dominion over the human organism by laws as natural and immutable as the laws of gravity."

–A.T. Still DO

"Go In and In. Be the space between two cells, the vast resounding silence in which the spirit dwells."


-Danna Faulds

#### A Special Thanks to:



**Joel Talsma Heather Ferrill DO Steven Edwards** DO For their assistance with table training for Artwork, Photography & PowerPoint assistance

# NAMASTE



I Honor the place in you in which the entire universe dwells. I honor the place in you which is of love, of truth, of light and of peace. When you are in that place in you and I am in that place in me, we are one.

#### References

- 1. Yoga in America Market study 2012- Yoga Journal accessed May 2014
- 2. Garfinkel et al. "Yoga- Based Intervention for Carpal Tunnel Syndrome". JAMA 1998;280:1601-1603
- 3. B.K.S. Iyengar "Light on Yoga" Schocken Books 1979
- 4. Le Page, J. L. "Yoga Toolbox for Teachers and Students Yoga Posture Cards for Integrating Mind, Body, & Spirit" Integrative Yoga Therapy 2005
- 5. Laker, et al "Overuse Injury" Medscape Reference updated Nov. 11, 2013
- 6. Quilter, D "Yoga for People with Repetitive Strain Injury (RSI)" IJYT No.17 (2007) 89-94
- 7. DeAvilla, N "Case studies of Yoga Therapy with Focused Downward Release and Scapular Stabilization in shoulder Injuries" IJYT No. 17 (2007) 65-73
- 8. Khan, et al "overview of the management of overuse (chronic) Tendinopathy" UpToDate- last updated 1/30/2014- accessed 7/25/2014
- 9. Telles, et al "Effect of yoga on musculoskeletal discomfort and motor functions in professional computer users" Work, 33 (2009) 297-306
- 10. Rodenberg, R. Bowman, E. Ravindran, R. "Overuse injuries" Prim Care Clin Office Prac 40 (2013) 435-473
- 11. McCall, M "How Might yoga work? An overview of potential underlying mechanisms" J Yoga Phys Ther 2013, 3: 1
- 12. Bussing, A. et al "effect of yoga interventions on pain and pain associated disability: a Meta-analysis" The Journal of Pain vol 13, 1 (January), 2012 pp 1-9
- 13. Gura, S. "Yoga for stress reduction and injury prevention at work" Work 19 (2002) 3-7
- 14. Garfinkel, M. et al "Evaluation of a yoga based regimen for treatment of osteoarthritis of the hands" The Journal of Rheumatology, 1994, 21;(12): 2341-2343
- 15. Fishman, L. Et al "Headstand for rotator cuff tear: Shirshasana or surgery" IJYT No 16 (2006) pg 39-47
- 16. Tulder, M. Malmivaara, A. Koes, B. "Repetitive Strain Injury" The Lancet 2007; 369:1815-22
- 17. Ross, A. et al "National survey of yoga practitioners: Mental and physical health benefits" Complementary Therapies in Medicine (2013)
- 18. Yoga Alliance <u>WWW.yogaalliance.org</u>
- 19. Stiles, M. Structural Yoga Therapy 2013 Red Wheel/Weiser, LLC
- 20. McCall, T. Yoga as medicine the yogic prescription for health and healing 2007 Bantam Dell
- 21. Greenman, P. Principles of manual medicine 3<sup>rd</sup> edition 2003 Lippincott Williams and Wilkins
- 22. Broad, W. The Science of Yoga The risks and the rewards. 2012 Simon & Schuster Paperbacks NY, NY.
- 23. Ward et al. Foundations for Osteopathic Medicine 2<sup>nd</sup> Edition 2003 Lippincott Williams and Wilkins
- 24. Robin M. A physiological handbook for teachers of yogasana. 2002 Fenestra Books
- 25. Blaine, S Yoga for Computer users healthy necks, shoulders, wrists and hands in the postmodern age. Rodmell Press, Berkeley, CA 2008