

Osteopathic Contributions to Performing Arts Medicine OMED 2015

Osteopathic Techniques for the Injured Vocalist



Sajid A. Surve, DO Associate Professor UNTHSC Texas College of Osteopathic Medicine





Osteopathic Contributions to Performing Arts Medicine **OMED 2015**

Disclosures

Still no relevant disclosures for this presentation.





Learning Objectives

By the end of this session, participants will be able to:

• Perform a targeted evaluation specific to the injured vocalist

• Treat vocalist-related somatic dysfunction with osteopathic manipulative medicine





Algorithm for Vocalist Evaluation

- Standing Posture
- Listen to the Voice
- Jaw Evaluation
- Tongue Evaluation
- Hyoid Evaluation
- Pharynx/Larynx Evaluation
- Diaphragm Evaluation





Standing Posture

Evaluate in two planes

Things to look for:

- Head forward posture
- Protracted shoulders





Listen to the Voice

- Have vocalist do warm-ups
- Want to listen to all registers
 - Chest voice
 - Mid range
 - Head voice
- Want to use different vowels and tongue positions
 - "Ahh" is necessary to assess palate
 - "Ooo" helps to assess jaw
 - "L" helps to assess tongue function



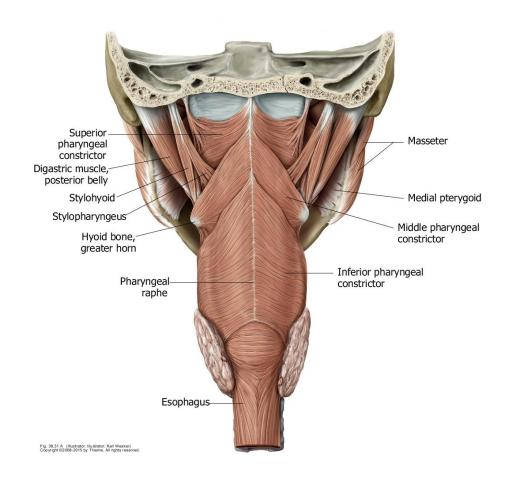
Osteopathic Contributions to Performing Arts Medicine OMED 2015

Jaw Evaluation

Active jaw opening and closing

• Look for tightness, deviation, crepitance

• Treat the tight side



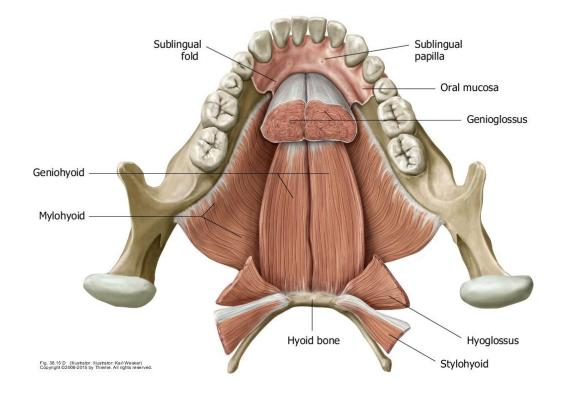




Tongue Evaluation

• Check tongue protrusion centered, left, and right

• Treat base of tongue opposite the restricted side







Hyoid Evaluation

• Directly palpate and translate hyoid

 Think about connections and try to identify what structure is implicated

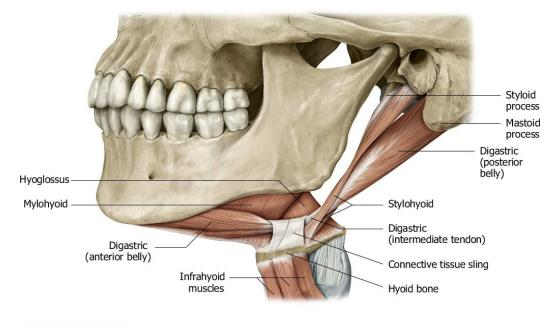


Fig. 38.15 B (Illustrator: Illustrator: Karl Wesker) Copyright ©2008-2015 by Thieme. All rights reserved.

Treat appropriately

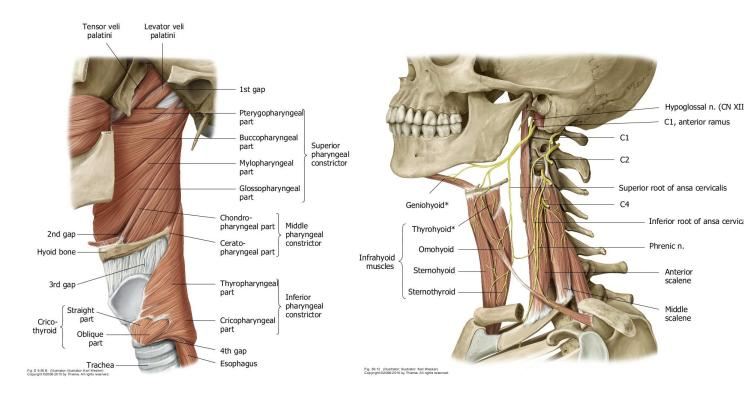




Pharynx/Larynx Evaluation

 Evaluate and treat posterior constrictors (upper, middle, lower)

 Evaluate and treat anterior constrictors (ACF, longus colli)



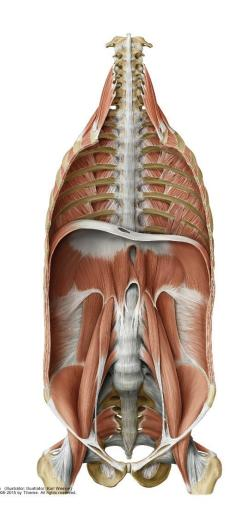




Diaphragm Evaluation

• Evaluate for excursion in all directions

• Treat as appropriate







Algorithm for Vocalist Evaluation

- Standing Posture
- Listen to the Voice
- Jaw Evaluation
- Tongue Evaluation
- Hyoid Evaluation
- Pharynx/Larynx Evaluation
- Diaphragm Evaluation